



# Honorary Consultant Dr. CHEUNG Ting On Lewis Dr. FOK Lincoln Dr. CHOW Sin Yin Alice From The Education University of Hong Kong



### Table of Contents

### Welcome to our 2018 Green Report!

<ol> <li>Introduction</li> <li>1.1 About This Report</li> <li>1.2 Message From the General Manager</li> <li>1.3 About The Harbourview</li> <li>1.4 Green Management Strategy and System</li> <li>1.5 Goals and Plans</li> </ol>	P.02-06 P. 02 P. 03-04 P. 05 P. 05 P. 06
<ul> <li>2. Environmental Performance</li> <li>2.1 Energy Consumption</li> <li>2.2 Water Consumption</li> <li>2.3 Waste Management</li> <li>2.4 GHG Emissions</li> </ul>	P.07-27 P. 08-17 P. 18-20 P. 21-25 P. 26-27
3. Green Awareness 3.1 Staff Engagement 3.2 Guest Engagement	<b>P.28-32</b> P. 28-31 P. 32
4. Partnership	P.33
5. Internship	P.33-34
6. Experience Sharing & Dissemination of Environmental Information	P.35-37
7. Environmental and Social Responsibilities	P.38-40
8. Looking Ahead	P.41
9. References	P.42

### 1. Introduction

### 1.1 About This Report

The Harbourview cares about the environment and places priority on environmental protection in our daily operation. With the growing pressure on the demand for natural resources and accelerating global warming, we aim to provide quality services to our guests in an ecofriendly manner. To review our environmental practices and make continuous enhancements of our environmental performance, The Harbourview started to publish a green report annually in 2015. This green report illustrates the environmental performance of The Harbourview for the year 2018.



### Content

of Previous Green Report





For more details regarding our eco-hospitality management, please visit our website <a href="https://theharbourview.com.hk/en/eco-hospitality">https://theharbourview.com.hk/en/eco-hospitality</a>

### Feedback

on our Environmental Performance





Your comments are important for us to continuously improve our environmental performance. If you have any feedback, please feel free to send us a message via the "Talk to us" platform on our website.

### 1.2 Message From the General Manager

Welcome to the Green Report 2018 of The Harbourview! The annual report outlines our environmental measures and achievements throughout 2018.

The Harbourview cares about the environment and is an eco-friendly hospitality service provider. We operate in a manner that protects the state of the environment and helps combat climate change. By fulfilling our commitment to environmental sustainability, we embed environmental concepts into our management and daily operation, including, enhancing energy efficiency, optimising resources utilisation and minimising waste generation.

To continuously improve the effectiveness of our environmental management, we have closely collaborated with The Education University of Hong Kong (EdUHK) since 2015 and adopted academic environmental management. Three professors from EdUHK act as consultants and provide professional advice to us. Moreover, at academic level, The Harbourview is a "living laboratory" for research and acts as a venue for teaching and learning activities for environment-related undergraduate students.

Enhancing the staff's environmental awareness is one of the core values of The Harbourview's environmental policy. We firmly believe that environmental awareness of different stakeholders plays a crucial role in protecting the environment and message delivery is one of the effective ways to enhance the environmental awareness of stakeholders. Therefore, we carry out self-initiated programmes to actively disseminate environmental messages to our staff, guests and the general public in order to enhance their environmental awareness.

### 1.2 Message From the General Manager

According to the "Energy Saving Plan For Hong Kong's Built Environment 2015-2025+" [1] and "4Ts Charter" [2], The Harbourview has set 5% energy and water-saving targets for 2016-2020 (Base year: 2015). With the concerted efforts of different stakeholders, we have made good progress in regard to the preset targets, reaching 9.66% and 14.56% reduction of energy and water consumption respectively (2015 vs 2018). In 2018, we achieved a 4.29% reduction of electricity consumption in comparison to 2017 and one of the major reasons was due to the installation of an oil-free chiller.

In 2018, after receiving the Merit Award under "Hong Kong Awards for Environmental Excellence (HKAEE)" organised by the Environmental Campaign Committee, the Environmental Protection Department and nine organisations were a great encouragement to us. This award recognizes our efforts in implementing green practices, particularly in "green leadership", "programme and performance", and "partner synergy" and serves as a motivation for us to strengthen our green implementations.

We will continue to uphold the mission of caring for the environment, make enhancements of our environmental performance and fulfil our environmental and social responsibilities to build a sustainable future together.

Harrison Leung General Manager

### 1.3 About The Harbourview

The Harbourview, affiliated to the Chinese Young Men's Christian Association of Hong Kong (CYMCA), provides accommodation and dining services to travellers from around the world. We have a long-standing commitment to caring for the environment and serving our guests with quality services in an eco-friendly manner. With a vision to being an eco-friendly hospitality service provider, The Harbourview has maintained a collaborative partnership with The Education University of Hong Kong (EdUHK) since 2015 to continuously improve our effectiveness in regard to environmental management.



### 1.4 Green Management Strategy and System

In collaboration with EdUHK, The Harbourview has developed and refined 6 green policies. These policies serve as principal guidelines for implementing our environmental measures. In March 2015, an "Internal Environmental Friendly Committee (IEFC)" was formed under the supervision of our General Manager, to be in charge of the regular establishment of short-term environmental goals and implementation plans for proposed environmental measures, evaluation and consultation on current environmental management strategies, and future planning of advanced environmental policies. To monitor the effectiveness of our current environmental practices, an "Internal Environmental Audit Team" was also established in September 2015.

- 1. Comply with relevant environmental legislation and take a proactive approach to future requirements and obligations.
- Work with suppliers who have compatible policies for managing their impact on the environment.

#### 6 Green Policies

- Seek to minimise wastage and maximise the efficient use of materials and resources.
- 5. Regularly conduct reviews to ensure that operations remain compliant with the policy, and set or revise targets to ensure continual improvement.
- 3. Develop and manage processes to ensure that environmental factors are considered during each stage of planning and implementation.
- 6. Carry out regular internal programmes of education and training to enhance environmental awareness among staff members.

### 1.5 Goals and Plans

According to the "Energy Saving Plan For Hong Kong's Built Environment 2015–2025+" [1] and "4Ts Charter" [2], The Harbourview has set 5% energy and water reduction targets for within 5 years (2016–2020) from the 2015 base year.

**Energy Consumption** 

2015 vs 2018 -9.66% -5%

Water Consumption

-5%

2015 vs 2018 -14.56%

In the coming years, we are going to implement various green measures regarding the following five key environmental goals.

Enhance the environmental awareness among staff and guests

Reduce the energy consumption of utilities

Reduce waste production and carry out waste recycling

Reduce greenhouse gas emissions

Minimise pollution

Currently, we have formulated five new environmental measures to improve our environmental performance:

- 1. Gradual replacement of traditional AC motor fan coil units with DC motor fan coil units
  - 2. Coating of our rooftop floor with heat insulation paint
  - 3. Set up an i-Panel at the lobby for active dissemination of environmental information to quests
  - 4. Holding a "Recycled Planter DIY Competition" for staff
    - 5. Application for "Green Organisation Certification"



The Harbourview understands the importance of monitoring our environmental performance; hence, we evaluate our environmental performance according to four different dimensions, namely Energy Consumption, Water Consumption, Waste Management and Greenhouse Gas (GHG) Emissions so as to make continual improvements.

### 4 Dimensions

Energy Consumption

Water Consumption

Waste Management

GHG **Emissions** 



### 2.1 ENERGY CONSUMPTION

As humans mine and burn fossil fuels, huge amounts of pollutants and greenhouse gases are released into the atmosphere and put excessive pressure on our environment. With the increasing global energy demand, The Harbourview puts great effort into reducing energy consumption and adopting renewable energy in order to protect our environment. Electricity and gas are the major types of energy we consume.

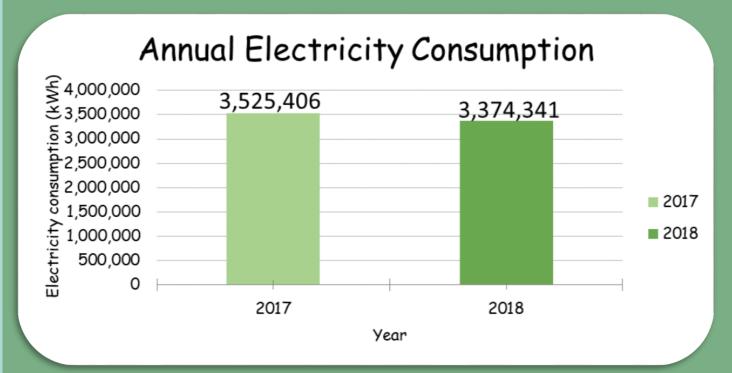
### 2.1.1 Electricity

### Overview of Electricity Consumption

Our annual total electricity consumption in 2018 was 3,374,341 kWh, while that of 2017 was 3,525,406 kWh. Our electricity consumption in 2018 decreased by 151,065 kWh, i.e. 4.29% when compared to 2017.

4.29%

Annual electricity consumption decrease





### Data Analysis



Heating, ventilation, and air-conditioning (HVAC) system is important for controlling indoor moisture and mould growth. Hence, The Harbourview uses an HVAC system for indoor moisture control and the prevention of building decay.



We have been using a set of multi-function heat pump chiller for waste heat recovery since August 2016, whereby the heat released from air-conditioning is used to preheat bath water in order to reduce gas consumption for the boiling of water. But this has further increased our use of electricity.

### However



HVAC and Hot Water Systems are the major sources of electricity consumption (above 50%). To reduce its electricity consumption, The Harbourview has installed a 150 tons oil-free chiller in 2018 and this was one of the major reasons for a decrease of annual electricity consumption when compared to 2017. (\*For more information, please refer to the next page.)



Oil-free Chiller



Electricity-saving Measures at The Harbourview

Starting from 2014, The Harbourview has carried out various electricity-saving measures in order to minimise electricity consumption.



### 1. Solar Energy

In March 2014, The Harbourview installed a solar panel on the rooftop so that we could power our rooftop lighting using solar energy.



### 2. Roof Garden

To reduce the amount of electricity used for air-conditioning, The Harbourview has developed a roof garden to reduce heat absorption in building material and it serves as a tool for regulating temperature.






Electricity-saving Measures at The Harbourview

### 3. LED Lights

We completed the replacement of the Compact Fluorescent Lamps to LED lights on quest floors. The replacement has saved over 30% of electricity usage for lighting on quest floors.







### 4. Double Glazing

The Harbourview has replaced the windows in guestrooms on "The Optimum Floor" (18-21/F) with double glazing in order to reduce electricity consumption by air-conditioning and heating. The space between the two panes of glass can help to prevent the heat from affecting the room(in summer) and reduce the heat loss from the room to I the surroundings (in winter). This can help to save energy and provide a quieter environment for our quests.

### 5. DC Motor Fan Coil Units (EC Fan)

We are gradually replacing the traditional AC motor fan coil units with DC motor fan coil units (EC fan) which can help to reduce electricity consumption by 30% compared with traditional models.





Electricity-saving Measures at The Harbourview

# 6. Motion Sensor Light Tubes

Traditional light tubes were replaced with motion sensor LED light tubes in access ways that are rarely accessed to reduce unnecessary power consumption.





## 7. F&B New Practice for Juice Machines

New juice machines were installed to reduce the electricity used during operation.

## 8. Energy-saving Dishwashers

We have installed energy-saving dishwashers which could help to save 36% of electricity usage compared with traditional models.





#### Electricity-saving Measures at The Harbourview



### 9. Oil-free Chiller

We have installed a 150 tons oil-free chiller in June 2018. It adopts the latest technologies in regard to centrifugal compressors with magnetic levitation bearings as well as built-in computerised control which can control compressors at variable speeds depending on various cooling demands. It offers unbeatable efficiency at part load. In tandem with the other three chillers, the oil-free chiller keeps its loading between 40% and 60% and helps to reduce energy consumption.

### 10. Waste Banners

The waste banners act as shading cloth and block exhaled heat from being inhaled by the condenser directly which can enhance the efficiency of the chillers and achieve energy-saving (~ 1 - 3% reduction of electricity usage for air cooling).





According to the Green
Procurement issued by the
Environmental Protection
Department [3]

#### 11. Green Procurement

We have set up and adopted Green Procurement, e.g. purchase of energy-efficient products (Grade 1 Energy Label).

#### <u>Policy</u>

- 1. To minimise wastage and maximize the efficient use of materials and resources
  - 2. To minimise the negative impacts to the environment
- To ensure that all departments have incorporated green specifications during procurement



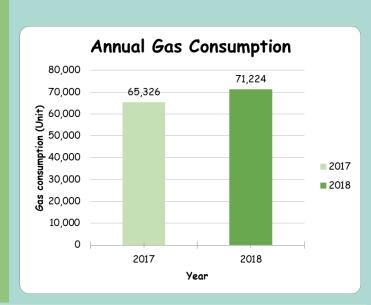
### 2.1.2 Gas

Overview of Gas Consumption

+9.03%

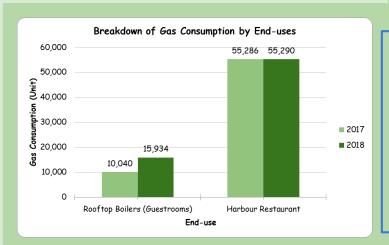
### Total Gas Consumption Increase

Our total gas consumption in 2018 was 71,224 units, while that in 2017 was 65,326 units. In comparison to 2017, the gas consumption in 2018 increased by 9.03% (5,898 units).



### Breakdown of Gas Consumption by End-uses

Referring to the table on the right, the gas consumption of rooftop boilers and Harbour Restaurant increased by 58.71% and 0.01% respectively in comparison to 2017.




Gas Consumption (Unit)	2017	2018	Variance
Rooftop Boilers (Guestrooms)	10,040	15,934	+58.71%
Harbour Restaurant	55,286	55,290	+0.01%
Total Consumption	65,326	71,224	+9.03%

To figure out the reasons for this higher gas consumption in 2018, The Harbourview conducted analysis of our 2018 gas consumption pattern. The result shows that the increase in gas consumption was mainly due to higher demand for the boiling of water in winter. According to the information provided by the Hong Kong Observatory [4], the Cold Weather Warning\* duration in 2018 (582.83 hrs) was 274 hours more than in 2017(308.83 hrs) which caused more guests to take longer hot baths. In addition, due to the soaring cold weather, more gas was used to preheat the water and keep warm (due to heat loss to the surroundings). \*Cold Weather Warning issued: Take 12 °C as a reference index; consider the relative humidity and wind speed as well.



#### Gas-saving Measures at The Harbourview





To reduce gas consumption, The Harbourview has operated a heatrecovery system since 2016. We have installed a set of 120 tons multi-function heat pump chiller on the roof and a heat-recovery dishwasher in the kitchen of the Harbour Restaurant in order to collect waste heat from operation processes which can be recycled for the boiling of water. This equipment is environmentally beneficial as it has helped to lessen our gas consumption and the amount of greenhouse gases emitted into the atmosphere has been reduced.



### 2.1.3 Energy Intensity

Energy Intensity of Electricity and Gas

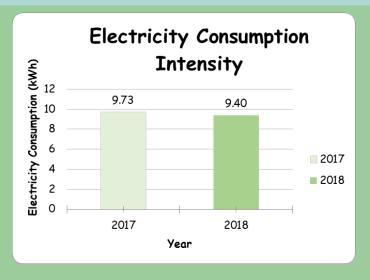
### Highlights of 2018

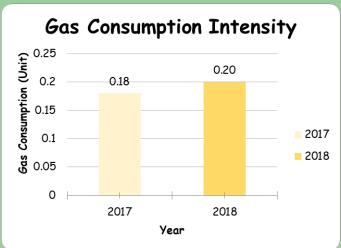
-3.42%

The energy intensity of electricity (kWh) decreased by 3.42% compared with 2017.

+10.01%

The energy intensity of gas (Unit) increased by 10.01% compared with 2017.





#### Data Analaysis

With the operation of the oil-free chiller starting in 2018, the electricity consumption per person decreased from 9.73 kWh in 2017 to 9.40 kWh in 2018. On the other hand, the gas consumption per person increased from 0.18 unit in 2017 to 0.20 unit in 2018 which was due to the long cold weather in 2018 compared to 2017 and more hot water was used by the guests for showering.



### Total Energy Intensity

### Breakdown of Energy Consumption (MJ)

Energy	2017	2018
Electricity	12,691,461.6	12,147,627.6
Gas	3,135,648	3,418,752
Total	15,827,109.6	15,566,379.6

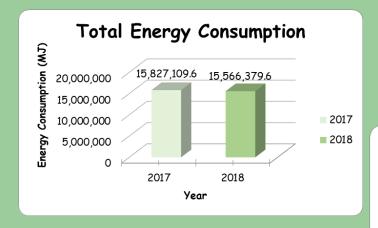
### Highlights of 2018

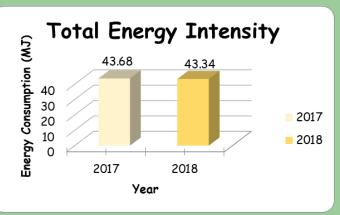
-1.65%

Total energy consumption in 2018 decreased by 1.65% compared with 2017.

-0.76%

Total energy intensity in 2018 decreased by 0.76% compared with 2017.





#### Data Analaysis

The total energy consumption in 2018 dropped by 1.65% compared with 2017. Moreover, we achieved a reduction in total energy intensity - the total energy intensity in 2018 decreased by 0.76% compared with 2017. The total energy intensity is calculated by adding up the consumption of electricity and gas, and then dividing the total by the total number of guests and staff. The statistic indicates that The Harbourview has put lot of effort into energy reduction.



### 2.2 WATER CONSUMPTION

The Harbourview understands that the hospitality industry often consumes a huge amount of water to meet hygiene standards. We are dedicated to integrating environmental sustainability approaches into our daily operation and fulfilling our environmental responsibility. To be a positive force for our environment, we have implemented various water conservation measures to keep our water consumption at a minimum level, particularly in kitchens, questrooms and the roof garden.

### Overview of Water Consumption

Annual Water Consumption 37,904 37,467 40,000 Nater Consumption (m3) 30,000 20,000 2017 10,000 2018 2017 2018 Year

Our total water consumption in 2018 was 37,904m³ while that of 2017 was 37,467m³. The water consumption of 2018 increased slightly by 437m<sup>3</sup>, i.e. 1.17% when compared to 2017. The increase was due to the soaring Cold Weather Warning duration, so guests might take a longer bath and thereby result in the increase of water consumption.

Percentage change 2017 vs 2018

Total water consumption

+1.17%

Water consumption Public Areas and Guestrooms

+1.17%

Water consumption Food and Beverage

+1.17%



#### Breakdown of Water Consumption by End-uses





The data show that the Public Areas and Guestrooms ranked as the major end-uses of water consumption, with around 93% of the total amount of water used in both 2017 and 2018, while Food & Beverage only consumed 7% of the annual total amount of water.

#### Water Conservation Measures at The Harbourview

Starting from 2014, The Harbourview has carried out various water-saving measures in order to minimise water consumption.



#### 2. Water Flow Controllers

We have installed flow controllers on showers and water taps in guestrooms from the 6/F to 17/F which meet the Grade 1 Water Efficiency Rating to reduce water consumption.

#### 1. Rainwater Collection System

In March 2014, we established a rainwater collection system on the roof. Rainwater is collected, filtrated and then used for garden irrigation and floor cleaning.





### Water Conservation Measures at The Harbourview



### 3. Showers for Bathing and Water Taps with Water-saving Features

We have installed showers for bathing and water taps with water-saving features in guestrooms from the 18/F to 21/F.

#### 4. Green Card

We have placed a green card to encourage our guests to reduce the frequency that they ask for replacement towels and bed linen.





### 6. Energy-saving Dishwashers

In January 2018, we installed energy-saving dishwashers which could help to save 67% of water consumption compared with traditional models.



### 5. Low-flow Water Taps

We have installed low-flow water taps in kitchens at the Harbour Restaurant and Mezz Floor which could help to reduce water consumption by one-third compared with normal water taps.



#### 7. Sensor Faucets

We have installed sensor faucets in all staff restrooms to reduce water wastage.



### 2.3 WASTE MANAGEMENT

For the sake of our future generation, it is our responsibility to protect the natural environment. To lessen the environmental impacts generated from waste, waste management has become one of the significant tasks for us. Our principles of waste management focus on 3R: Reduce, Reuse, Recycle.

### Waste Recycling

The Harbourview actively participates in waste recycling. We have set up recycling schemes for newspaper, used paper, plastic bottles, aluminium cans, glass bottles, waste oil and printer toner cartridges. Newspapers are our major recycled waste and used paper comes in second.

3,791 kg

#### Newspapers

We recycled 3,791 kg of newspapers in 2018. The physical newspaper is gradually being replaced by e-newspapers.

2,460 kg

**Used Paper** 

We recycled 2,460 kg of used paper in 2018.

2,036.8 kg

#### Plastic Bottles

We recycled 2,036.8 kg of plastic bottles in 2018.

170.8 kg

#### Aluminium Cans

We recycled 170.8 kg of aluminium cans in 2018.

Continue >



### Waste Recycling

1,161.8 kg Glass Bottles

We recycled 1,161.8 kg of glass bottles in 2018. 975 L

Waste Oil We recycled 975 L of waste oil in 2018.

65 cartridges

Printer Toner Cartridges

We recycled 65 printer toner cartridges in 2018.

### 1. Rechargeable Battery Recycling

Apart from the above waste recycling, The Harbourview participated in the "Rechargeable Battery Recycling Programme" organised by the **Environmental Protection Department** and received the certificate of appreciation in 2018.











2. Light Bulb and Tube Recycling at Eastern Community Green Station (ECGS)

Spent light tubes and bulbs have been collected at The Harbourview and transported to "ECGS" for recycling. The collected items will then undergo proper treatment and be turned into resources.

### Waste Recycling

### 3. Umbrella Plastic Bag Recycling

Recycling bins have been placed at both the front and side entrances of The Harbourview for collecting used umbrella plastic bags.







### 4. Lai See Reuse and Recycling

In February 2018, The Harbourview joined the "Lai See Reuse and Recycle Programme" organised by Greener Action; we distributed "Renewed Red Pockets" and recycled 24kg of Lai See packets. This activity could help to reduce the paper consumption during Chinese New Year.

### 5. Green Collection Programme

We co-organised the "Short-term Recycling Programme" with Christian Action and donated 70 kg of goods, clothing and toys. Collected items are re-sold and the raised funds used to support the Humanitarian and Social Service programme of the organisation. Also, some of the collected items are transferred to people in need.



### Waste Recycling

### 6. Mooncake Box Recycling

The Harbourview participated in the "Mooncake Box Recycling Programme" organised by Greener Action and recycled 13 kg of paper and 18 kg of metal in 2018.



### Repurposing



### 1. Bio-food Waste Decomposer

In November 2018, The Harbourview installed a Bio-food Waste Decomposer to decompose part of the food waste from our restaurants into fertilizer. The nutrient-rich fertilizer is used in organic farming at our rooftop garden. It not only helps to reduce food waste but also lightens the pressure on landfills.

### Repurposing





### 2. Rooftop Organic Farming

The Harbourview has set up an organic farm on the rooftop. We collect the food waste from our restaurants, such as eggshells and coffee grounds to be the organic fertilizer of our rooftop farming. We have planted different vegetables and fruits, e.g. sweet potatoes, papayas and aloes etc.



### 3. Upcycling of Waste Banners

The waste banners are collected from our restaurants and act as shading cloth. Not only can we upcycle the waste, but also enhance the efficiency of our chillers.



### 2.4 GHG EMISSIONS

#### Annual Total GHG Emissions

Our total GHG emissions in 2018 were 2,955.45 tonnes of CO2-e, while the figure for 2017 was 3,017.8 tonnes. Our 2018 GHG emissions decreased by around 2%.

#### Breakdown of GHG Emissions

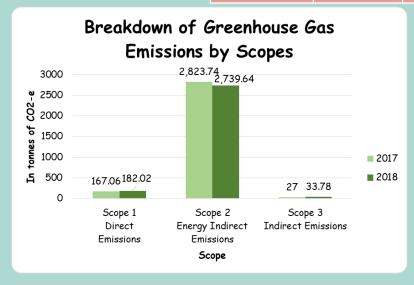
The GHG Emissions of Scope 1 and Scope 3 have increased, because the duration of Cold Weather Warning in 2018 was longer than in 2017, so our quests might take longer hot showers, thus increasing the gas used for preheating the water and keeping it warm as well as raising the water consumption. However, Scope 1 and Scope 3 accounted for 6.16% and 1.14% of the total GHG emissions respectively, so there was only a slight increase in the actual GHG emissions of these two Scopes.

### Annual Total GHG Emissions (in tonnes of CO2-e)

2017	3,017.80
2018	2,955.45
Variance	-2.07%

Breakdown of Greenhouse Gas Emissions by Scopes (in tonnes of CO<sub>2</sub>-e)

Scope	2017	2018	Variance
Scope 1 Direct Emissions	167.06	182.02	+8.96%
Scope 2 Energy Indirect Emissions	2,823.74	2,739.64	-2.98%
Scope 3 Other indirect Emissions	27.00	33.78	+25.14%





#### Environmental Achievement

-2.98%

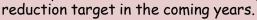
GHG emissions decrease in Energy
Indirect Emissions
(Scope 2)

There was a decrease in Scope 2's GHG emissions since a 150 tons oil-free chiller was installed in June 2018. It helps to reduce the electricity usage for airconditioning. Scope 2 is derived from the amount of both electricity and gas purchased. This Scope accounted for 92.7% of total GHG emissions and led to a total GHG emissions decrease in 2018.

For more information, please refer to the section "Energy Consumption" in Chapter 2 Environmental Performance.

#### Energy-saving Plan

In order to reduce our GHG emissions, we strive our best to continuously lower our energy consumption. As such, we have developed the energy-saving plan below to achieve our energy





#### 2016

- Install a heat-pump chiller
- Replace the windows in the guestrooms on the 20-21/F with double glazing
- Replace 40 fan coils



#### 2018

- Install energy-saving dishwashers
- Install an oil-free chiller
- Replace the windows in the guestrooms on the 18-19/F with double glazing
- Replace 40 fan coils
- Replace non-essential lights with LED sensor tubes



#### 2020

- Conduct an energy audit
- Replace the windows in the guestrooms on the 14-17/F with double glazing
- Replace 100 fan coils



#### 2017

 Install a heat-recovery dishwasher

#### 2019

- Replace 100 fan coils
- Coat our rooftop floor with heat insulation paint
- Renovate 3-4/F toilets

### 3. Green Awareness

### 3.1 Staff Engagement

The Harbourview understands that successful eco-hospitality management requires enhancement of our staff's environmental awareness as well as proper planning and effective green policies. Therefore, enhancing the staff's environmental awareness is one of the core values of The Harbourview's environmental policy and we have formulated different measures in order to further increase our staff's environmental awareness.

#### Environmental Visit

One of the measures is to organise environmental visits for our staff regularly. In July and August 2018, field trips to Eastern Community Green Station were held to enhance the staff's environmental knowledge of waste recycling.





DIY Workshop of Mosquito Repellent Cubes



DIY Workshop of Glass Blocks

### Green Awareness





#### Environmental Talk

Environmental talks are held regularly to enhance the environmental cognition of our staff. The above talk introduced the environmental policy and facilities of The Harbourview. Staff could familiarise themselves with our green measures and strengthen their environmental knowledge as well.





### Environmental Briefing

Our Environmental Officer shares up-to-date environmental information with each department once a month in order to raise the environmental awareness of our staff.





### Green Monday

We provide a green diet to our staff on the Monday falling in the second week of each month. We hope that the "Green Monday" can encourage staff to cultivate the habit of eating more vegetables and less meat. Adopting a green diet is not only good for one's health, but also can help to alleviate global warming.



The theme of the notice board in March 2018 was

"Three Types of Waste Paper and Two Types of Waste Plastic Containers".

#### Environmental Notice Board

The Harbourview updates the environmental notice board at the staff canteen every two months with different themes and environmental issues to enhance the awareness of environmental protection among our staff.

### Environmental Suggestion Box

We set up a suggestion box in the staff canteen to collect suggestions and recommendations for further improvements to our green management from our colleagues.



### Green Awareness



#### **Environmental Best Practices**

In mid-2015, The Harbourview developed "Internal Environmental Best Practices" for different departments. The practices emphasise three aspects, namely energy-saving, water conservation, and waste reduction.

These practices aim to assist our staff in integrating environmental protection practices into management and daily operation in order to enhance our environmental performance.

### Departmental Environmental Message Examination

In February 2018, we held a mini examination to test the environmental knowledge of our colleagues according to the current environmental issues. We hope that this activity can strengthen the environmental awareness of our staff.

	環保信息	測験	
1. 甲烷的温室效應	5比二氧化碳強多少倍?		
A.19	B.20	C.21	D.22
2. 以下那一個級別	川的能源效益標業為最高	?	
A.5	B.4	C.2	D.1
3. 香港政府將於用	5一年開始實施都市因體	斯物收費計劃?	
A.2018	B.2019	C.2020	D.2021
4. 淋浴時間縮短一	-分鐘可以節省多少公升	食水?	
A.10	B.12	C.14	D.8
5. 可生物分解的复	2腰在分解過程中會釋放	以下那一種溫室氣體?	
A.二氧化银	B.氧化亚氮	C.甲烷	D. 烈氣
6. 在都市固體廢物	9收費計劃下,每公升均	级的收费為多少?	
A.\$0.5	B.\$0.33	C.\$0.21	D.\$0.11
7. LED 燈膽與傳統	銷絲燈廳比較可以節省	多少百分比的用電量?	
A.80%	B.75%	C.60%	D.50%
8. 在農曆新年期間	7、我們應該選擇甚麼設	計的利是封會比較方便	新環再用?
A.插口式利是封	B.粘贴封口式利是:	时 C.印有生尚京	等份的利是封
D.以上皆是			
9. 以下那些/一項2	為灣景國際現時採用的語	的用水描胞?	
A.雨水收集系统	B.水流量限制器	C.安装威度式水能调	D.以上皆是
10. 政府宣佈在 201	8年開始在政府場地停1	書一公升以下的轉裝水	·目的為何?
A.鼓勵市民購買其作	<b>也飲品 B.鼓勵市民自傷</b>	水樽減少使用膠樽 C	降低營運成本
D.以上皆是			
	- 測驗完	战-	

Section 1: Environmental Awareness and Attitude 請爲以下句子評分。Please rate your agreement with the follo

- It is important to conserve natural:
  □ 非常不同意 Strongly Disagree

- □ 同意 Agree □ 非常同意 Strongly Agree

#### (2) 爲了提供更好的環境給下一代,我願意付出相應的代價,例如承受不便(自備水瓶及購

(2) 為了提供更好的環境和下一代。我願意付出相思 物表)或付出更高價錢購買這程畫品。 I am willing to pay the price, such as suffering from in life for future generations. (For example: bringing you plantic water bottles, using double-ided printing, etc.) □ 非常不同意 Strongly Disagree

#### (3) 我願意獲取與環保有關的新資訊

- I am willing to obtain new inform: □ 非常不同意 Strongly Disagree
- 不同意 Disagree
- 中立 Neutral
- □ 非常同意 Strongly Agree

#### (4) 我願意和我的家庭成員和朋友分享綠色生活贴士,例如:滅低能源和水的使用量的方

### 2018 Staff Green Survey

To study our staff's environmental awareness and proenvironmental behaviours, The Harbourview has conducted a staff's green awareness survey annually since 2015. Regarding the results in 2018, the mean score of our staff's environmental awareness was 3.79, while it was 3.49 in 2017 (Full marks: 5). Besides, the mean score of staff's environmental behaviour was 3.67 in 2018, while it was 3.92 in 2017 (Full marks: 5). The results show that our staff have undergone an improvement in environmental awareness, but the score decreased for environmental behaviour. This reflects that they understand the importance of environmental protection and are willing to receive up-to-date environmental information. However, they need to be motivated to live a more sustainable lifestyle.



### 3.2 Guest Engagement


The Harbourview is making an all-out effort to provide quality services to our guests in an eco-friendly manner. We encourage our guests to join hands in the pursuit of environmental protection with us.

#### Visit Nearby Attractions

There are a lot of sightseeing spots in Wan Chai where The Harbourview is located. We encourage our guests to make a visit to the attractions nearby which are within walking distance in order to help reduce carbon emissions.



Lee Tung Avenue



Blue House



Tamar Park



<u>Wan Chai</u> Environmental Resource Centre

#### Decorate Guestrooms with Green Reminders

The Harbourview has decorated guestrooms with green reminders to encourage our guests to use less energy and water.





### Guest Green Survey in 2018

In mid-2018, The Harbourview conducted a survey regarding the environmental awareness of our guests. The mean score of our guests' environmental awareness was 3.97 in 2018 which was slightly higher than the mean score - 3.94 in 2017 (Full marks: 5). The result shows that our guests have a relatively strong awareness of environmental protection and prefer to stay in eco-friendly accommodation when travelling abroad.

第二級 (1987年) (1987年)



### 4. Partnership

### Partnership with EdUHK

To strengthen our management and improve our performance in environmental aspects, The Harbourview started the partnership with The Education University of Hong Kong (EdUHK) in 2015. Dr. Lewis Cheung, Dr. Lincoln Fok and Dr. Alice Chow from the Department of Social Sciences and Department of Science and Environmental Studies act as our consultants and provide professional advice to transform The Harbourview into an environmentally friendly hospitality service provider.

## 5. Internship

Apart from strengthening our environmental practices and awareness, The Harbourview is collaborating with The Education University of Hong Kong and to offer a summer internship programme for undergraduates from Global and Environmental Studies. In 2018, we continued to invite students to join our summer internship programme in which they could have the opportunity to apply their knowledge and skills in a practical way.

#### **Environmental Talk**

Interns from EdUHK held a talk about municipal solid waste in July 2018. After the talk, our staff had a better understanding of waste management in Hong Kong and measures for reducing solid waste in daily life which encouraged them to work together to protect the environment.







During the Q&A session of the environmental talk, interns prepared the eco-enzyme as souvenirs for our staff to encourage them to answer the questions. Eco-enzyme is a natural cleaner which is made from sugar, fruit peel (or vegetable scraps) and water.




#### Canteen Notice Board

During the internship, EdUHK interns helped The Harbourview to design the canteen notice board. The theme of the board was "Distinguish between recyclable and non-recyclable items".

### Environmental Survey

In July 2018, EdUHK interns conducted the green awareness survey to study the environmental awareness of our staff and guests. The results helped us to understand the efficiency of the present environmental policies and formulate relative environmental measures for the coming years.





### Carbon Audit Report

Students compiled a carbon audit report to summarise our efforts in regard to environmental protection during the internship.

### Green Report

EdUHK interns compiled a green report to summarise our environmental performance.





# 6. Experience Sharing and Dissemination of Environmental Information





### Environmental Family Day

In August 2018, we co-organised the "Environmental Family Day" with the Chinese YMCA of Hong Kong (CYMCA) to raise the environmental awareness of the public (90 participants). A food art competition and environmental talk were held to aid the participants to learn about the food waste problem in Hong Kong and encourage them to reduce food waste in their daily lives.





### Energy Saving Championship Scheme 2017 Experience Sharing

It was our honour to receive the "Energy Saving Championship Scheme 2017 - Hanson Grand Award" organised by the Environment Bureau and Electrical and Mechanical Services Department (EMSD). In September 2018, The Environment Bureau and EMSD invited us to share our experience in energy-saving and nearly 250 professionals from different industries attended the sharing.





### Experience Sharing - The Hong Kong Federation of Youth Groups

In October 2018, The Hong Kong Federation of Youth Groups visited to observe our sustainable measures and shared the experience in environmental protection with each other.







### Sharing of Successful **Experiences of Food Waste**

In October 2018, we were invited by the Environmental Protection Department to share our experience in regard to reducing food waste with the public.

"Food Wise Hong Kong" Website [5]: https://www.foodwisehk.gov.hk/pdf/ foodwaste\_Harbourview\_Eng.pdf

#### 惜食成功經驗分享



間肚窄」的大職鬼到酒店光顧自助餐・會是什麽境況 上仍有美食數碟、卻已人去椅空。從酒店角度而言、利潤限剩食 似乎無甚關係,然而作爲地球村一員,珍惜資源應該與全人類有 第 · 灣景國際亦深明此道理 · 所以不論在客人及員工層面都推 出多項措施,希望所有人都明瞭並把借食銘記於心,更憑著多管 齊下的各項借食措施,使灣景國際從2015年起獲得環境保護等推 出的「眯瞧廚食店」計劃之金級認可責格。除了從源頭減少消耗 外,灣景國際自2016年起捐贈剩餘食物予慈善機構,截至2018年 4月累計已捐出逾2,000公斤食物。



食量前,就好侵晒除失灾狗 有些以影曲姿态,好演客人 社 総費・只顧不停從長樓 品能各式各樣甜點也不會設 上字取痕物・從頭盤不停拿 費食物・週刊沙律、烤雞等 期間局・吃不完就放機上然 郷以小份形式振報・從而減 

常能質、生味、利尿、口味 美食造通都放在你左右裔 肉、任君護禪。這有各式前 得環境保護書推出的「味 民、雪糕、勤時高夫、只要 嚴爾良臣」計劃之金級認可 係、電車、前時減失、只要 世帯開電灯地一下港石等立 資格・例如在前時間の一下港石等立 資格・例如在前時間の 選出美術常定と行き部署 ターツレ上的常常部以 選出手第的報酬のネック人 一口吃、形式温度在書幣 前・有金已総切成ー小会・





#### CSR Programme & Environmental Talk

In December 2018, a banquet was jointly held with different service units of the CYMCA, such as children, youth and elderly centres (130 participants). Not only did we celebrate Christmas together, but also we took this opportunity to spread environmental information and promote the importance of reducing food waste in daily lives.

### Introducing Environmental Measures, Activities & Awards through Social Media

We update our Facebook and Instagram regularly to introduce our green measures, activities and awards. We hope that it can promote environmental messages and ideas as well as enable the public to become familiar with our environmental concepts.





# 7. Environmental and Social Responsibilities

# 1

#### Earth Hour 2018

The Harbourview supports "Earth Hour" initiated by the World Wide Fund For Nature every year. To support "Earth Hour 2018", we switched off all non-essential lights for an hour at 8:30 pm on 24 March 2018.







### Charter on External Lighting Platinum Award

The Harbourview participated in the "Charter on External Lighting" in support of mitigating the problem of light nuisance and energy wastage caused by excessive artificial outdoor lighting. In 2018, we received a platinum award for switching off external lighting from 11 p.m. to 7 a.m.



### Supporting Energy Saving Charter 2018

The Harbourview signed up for the "Energy Saving Charter 2018" to promote energy efficiency and saving in all sectors.



### Environmental and Social Responsibilities



### Supporting "No Plastic Bottle Day" initiated by the CYMCA

In June 2018, The Harbourview participated in "No Plastic Bottle Day" organised by the CYMCA in order to encourage citizens to cultivate the habit of not buying and using plastic drinking bottles in their daily lives. Green Cards are also placed in our questrooms to encourage quests to use less plastic bottled water.





### Sustainable Consumption Enterprise Award Scheme Certificate of Excellence

The Harbourview participated in the "Sustainable Consumption Recognition Scheme" organised by the Business Environment Council Limited. We are committed to considering the sustainable features of products and services during our purchasing process in order to minimise the negative impacts to the environment and society. In July 2018, we were awarded the logo of "Sustainable Consumption Enterprise" and "Sustainable Consumption Enterprise Award Scheme - Certificate of Excellence" respectively.













WORLD GREEN
ORGANISATION
中界層 Principles for Responsible
中界層面組織
Management Education
Intellegence (Management Education Certificate of Recognition



### Green Office Label and Eco-Healthy Workplace Label



The Harbourview was awarded the "Green Office Label" and "Eco-Healthy Workplace Label" organised by the World Green Organisation in recognition of our dedication to implementing various environmental measures in our offices and creating a healthy work environment for staff. Over 400 companies' offices have joined the scheme.

### Environmental and Social Responsibilities



#### Food Wise Eateries Scheme Gold Class

The Harbourview has joined the "Food Wise Eateries Scheme" launched by the Environmental Protection Department since 2015 and was awarded the Gold Class of recognition. We put effort into food waste reduction by donating food to the "Foodlink Foundation" and promoting food reduction messages to our staff and quests.



### 2018 Hong Kong Awards for Environmental Excellence Merit Award

The Harbourview was honoured to receive the "Hong Kong Awards for Environmental Excellence (HKAEE) -Merit Award" which is known as the "Oscar" of Hong Kong's environmental protection industry. In 2018, a record number of nearly 2,000 entries competed for the HKAEE.



### HSBC Living Business ESG Awards 2018 Certificate of Merit

The Harbourview was honoured to receive the Certificate of Merit at the HSBC Living Business ESG Awards 2018 in recognition of our overall achievement in sustainability in the aspects of environmental protection, care for staff & the community and corporate governance.











# 8. Looking Ahead

In an era of rapid environmental change, The Harbourview is committed to caring for the environment and serving guests in an eco-friendly manner. In 2019, we will continue to implement green measures and fulfil our environmental and social responsibilities.

#### 2019 Outlook

- Adopt strategic utility efficiency programmes, improve the building's energy efficiency and make progress towards smart energy management
- Actively disseminate of environmental messages and our efforts in environmental protection to different stakeholders
- Participate in different environmental programmes and competitions held by the government, non-governmental organisations (NGOs) and the private sector

Our environmental journey will continue. We are now mapping out our future environmental plan and will sustain our support of environmental protection through our management and daily operation and contribute our best to build a greener Hong Kong together.





### 9. References

- 1. Environment Bureau, Development Bureau & Transport and Housing Bureau (2015). Energy Saving Plan For Hong Kong's Built Environment 2015-2025+. Retrieved from <a href="https://www.enb.gov.hk/en/energysavingplan.html">https://www.enb.gov.hk/en/energysavingplan.html</a>
- 2. Environment Bureau & Electrical and Mechanical Services Department (2018). About Energy Saving Charter & 4Ts Charter Schemes.

  Retrieved from <a href="https://www.energysaving.gov.hk/esc2018/en/charter/index.html">https://www.energysaving.gov.hk/esc2018/en/charter/index.html</a>
- 3. Environmental Protection Department (2018). Green Procurement.
  Retrieved from
  <a href="https://www.epd.gov.hk/epd/english/how\_help/green\_procure/green\_procure.html">https://www.epd.gov.hk/epd/english/how\_help/green\_procure/green\_procure.html</a>
- 4. Hong Kong Observatory (2018). Warning & Signal Database. Retrieved from https://www.hko.gov.hk/en/cis/warndb.htm
- Food Wise Hong Kong (2018). Featured Articles on Food Waste Reduction. Retrieved from <a href="https://www.foodwisehk.gov.hk/pdf/foodwaste\_Harbourview\_Eng.pdf">https://www.foodwisehk.gov.hk/pdf/foodwaste\_Harbourview\_Eng.pdf</a>



### The Harbourview



#### THE ECO-FRIENDLY WAY WE SERVE

Thank you for reading our 2018 Green Report

Website: https://theharbourview.com.hk General Tel: (852) 2802 0111 Email: info@theharbourview.com.hk Address: 4 Harbour Road, Wan Chai, Hong Kong

> Printed on Recycled Paper For Reference Only